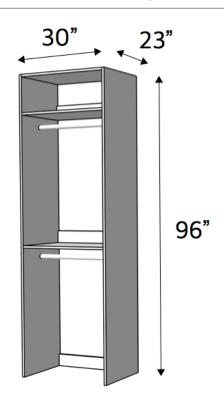
DOUBLE HANGING CLOSET

BUILD TIME = 1 DAY | EST. COST TO BUILD = \$100 | SKILL LEVEL = BEGINNER





REQUIRED TOOLS

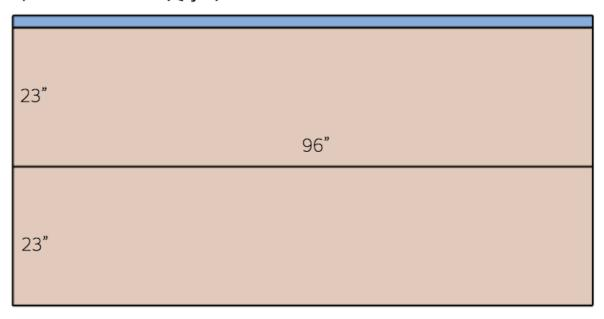
- Drill / Driver
- ☐ Circular Saw &/or Table Saw
- ☐ Speed Square
- Brad Nailer (Optional)
 - To hold box in place during assembly
- ☐ Tape Measure
- ☐ Pencil
- Safety Glasses
- ☐ Hearing Protection

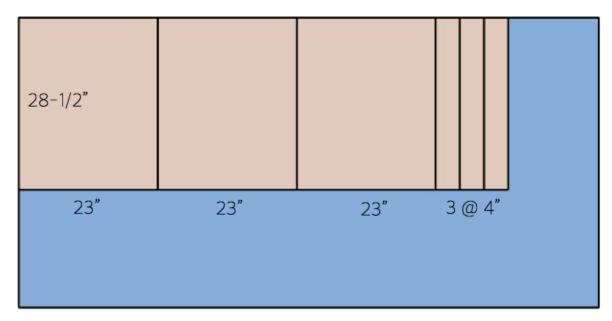
MATERIALS

- Qty 2 3/4" x 4' x 8' MDF or Plywood
- **Q**ty 2 28-1/2" Closet Rod
 - Or 1-1/4" Wood Dowel
- 1-1/2" Trim Screws
- ☐ 3" Wood Screws
- ☐ 1-1/2" Brad Nails (optional)
- ☐ Wood Glue (optional)
- ☐ Wood Filler

CUT LIST

3/4" x 4' x 8' MDF (Qty 2)





28-1/2" Closet Rod or 1-1/4" Dowel (Qty 2)



Assembly Instructions 23" x 96" (Qty 2) Pre-drill and assemble using 1-1/2" trim screws. (Not all shown) 4" x 28-1/2" (Qty 3)

Installation

Locate the wall studs using a stud finder. Then, using a level, make sure the front and sides of the unit are plumb and secure the unit to the wall using at least 3" wood screws

Then, install the 28-1/2" closet rods or 1-1/4" wood dowels as shown using closet pole sockets

